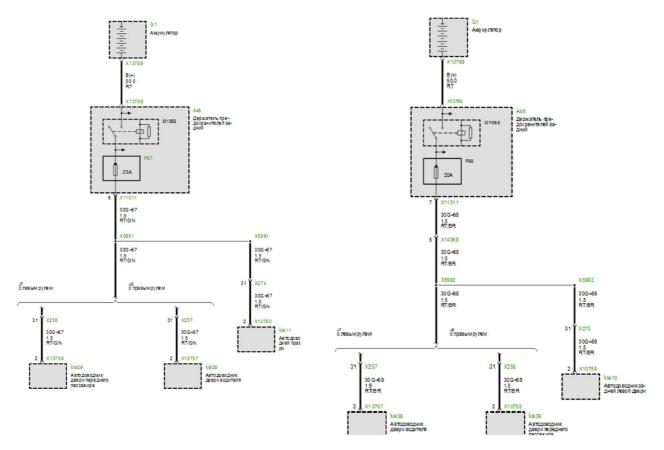
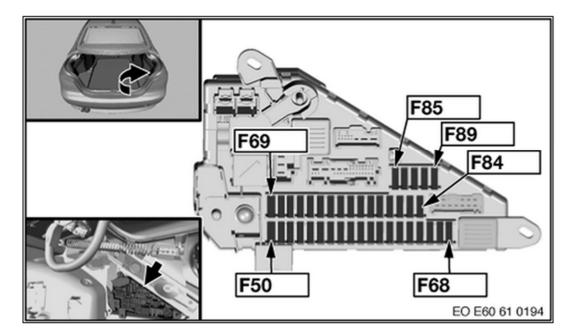
Retrofit SOFT CLOSE BMW E60/E61

I01068 – relay.(for information)



Fuses F67/F68 – they are already installed in the car

F69, F85, F89, F84, F50, F68

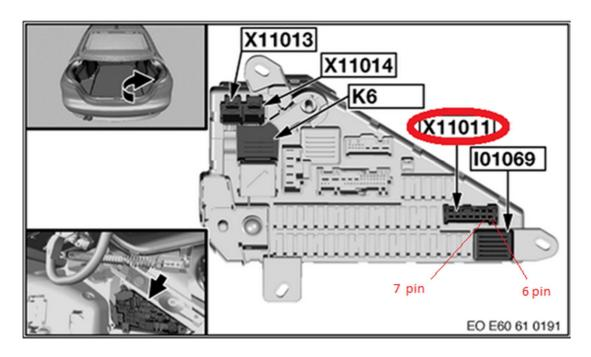


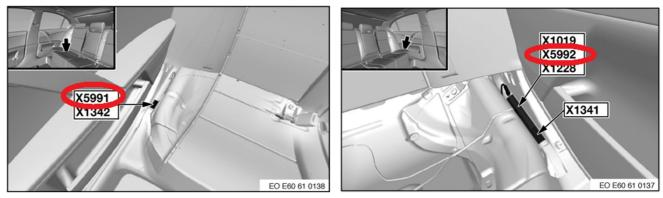
X 11011

7 pin(Soft close driver side)

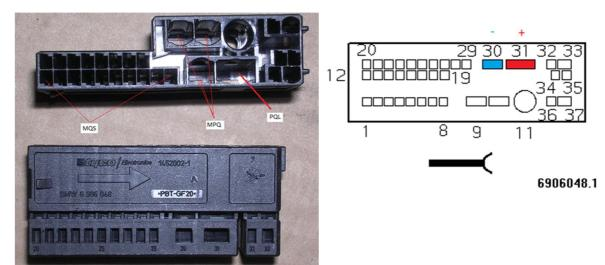
6 pin(Soft close passenger side)


Power to these pines is already there, you only need to bring the wire from the drive to them. **X11013**, **X11014**, **K6**, **X11011**, **I01069**





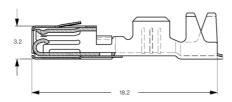
Connector from the door X257/ X273/ X256/ X274 You must add the missing contacts in the connector- Pin 31 (PQL) - driver/passenger door. Also you must add the missing contacts in the connector- Pin 31(PQL)/pin 30(MPQ) - rear doors.

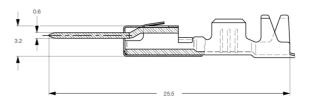


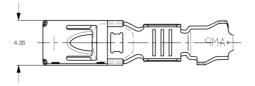


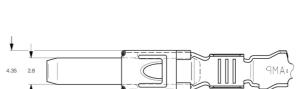


MPQ - Micro Power Quadlok



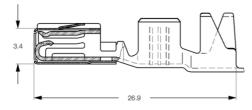


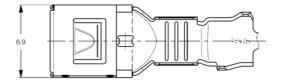


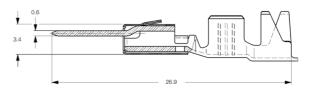


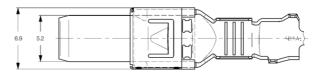
T

PQL - Power Quadlok










Connector X10757/ X10758/ X10759/ X10760 - pos. №1(see. Pict.)



61 13 8 364 520 - plug female

1 pin - "-"

2 pin - "+"

Connection diagram

